Motorization & Re-Motorization FREIGHT ELEVATOR / GOODS LIFT DOORS

PLC CONTROL SYSTEM

What is Peelle Motorization?

Upgrade your manually operated Peelle entrances.

What is Peelle Re-Motorization?

Upgrade your previous generation power operated Peelle system to our PLC Control System and related components.

Why Motorize or Re-Motorize?

Improve the efficiency of your application with automatic operation of Peelle doors.

Reduce door vandalism by removing the manual function from the user.

Extend the life and functionality of your existing Peelle entrances.

Increase safety & reduce liability with Peelle safety features.

Upgrading your equipment ensures replacement parts are readily available when needed.

What are the features of Peelle's PLC Control System?

- Direct replacement of older
 Peelle relay logic controllers
- Direct Replacement of older Peelle equipment
- Compatible hazardous environments, IP10, 1P54 & 1P56



1 800 787 5020

Landing Door **POWER DOOR OPERATORS** WHAT GETS RETAINED ✓ Door Panels ✓ Door Rails WHAT GETS REPLACED **ROLLER CHAIN &** ✓ Power Door Operators / Manual **CONNECTION POINTS** Sheaves Chain & Connection Points ✓ Previous generation limit system (motorized door option) **NEW EQUIPMENT PROVIDED** Power Door Operators **DOOR PANEL** ✓ Roller Chain & Connection Points (RETAINED) Master Limit Cam ✓ Door Open Final Limit (optional) **DOOR RAIL** ✓ Unlocking Device (RETAINED) ✓ Interlock ✓ PLC Controller Safety Operation Labels **OPTIONAL EQUIPMENT** √ Wiring Package INTERLOCK -**MASTER LIMIT CAM** TENSION LATCH **DOOR OPEN FINAL LIMIT** (OPTIONAL)



POWER DOOR OPERATORS

2 power door operators required for each landing door



ROLLER CHAIN & CONNECTION POINTS All landing door chain will be replaced



PLC CONTROLLER

1 controller required & located in the machine room



UNLOCKING DEVICE

1 typically located at the lowest landing. Devices are self closing and self locking.



DOOR OPEN FINAL LIMIT (OPTIONAL)

1 required for each landing door



MASTER LIMIT CAM

1 required for each landing door



Mandarin.



Provided for each landing door, available in English, French, Spanish, German and



INTERLOCK

1 Interlock required for each landing door

Car Door

WHAT GETS RETAINED

- ✓ Door Panels
- ✓ Door Rails
- Counterweight
- ✓ Previous generation limit system (motorized door option)

WHAT GETS REPLACED

- ✓ Car Door Operators / Sprockets & Idlers
- Chain & Connection Points

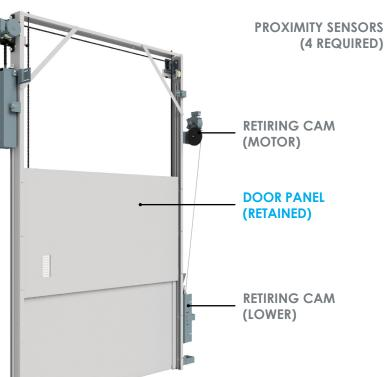
NEW EQUIPMENT PROVIDED

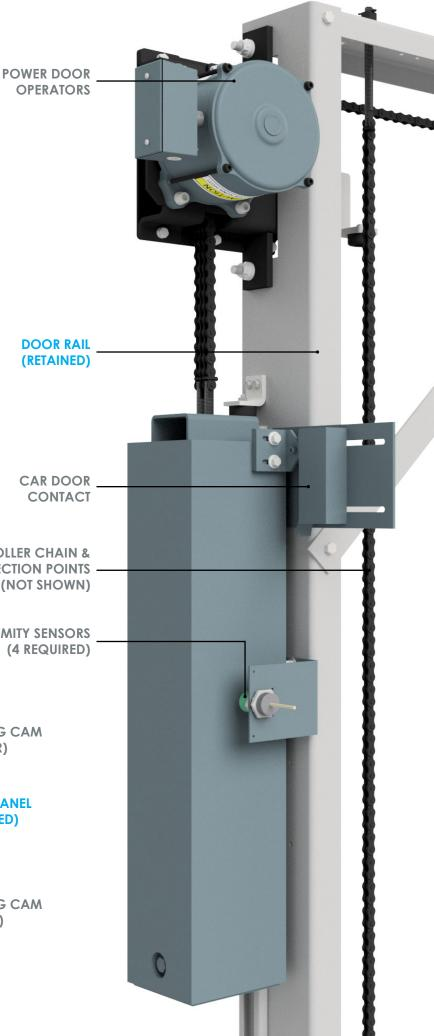
- ✓ Car Door Operator & Idler
- ✓ Roller Chain & Connection Points
- Proximity Sensors (4 required)
- ✓ Car Door Contact
- ✓ Car Door Lock
- Retiring Cam
- ✓ Car Door Open Final Limit
- ✓ Light Curtain
- √ Safety Operation Labels

OPTIONAL EQUIPMENT

✓ Wiring Package

ROLLER CHAIN & CONNECTION POINTS (NOT SHOWN)







POWER CAR DOOR OPERATOR

1 power car door operators required for each car door




ROLLER CHAIN & CONNECTION POINTS (NOT SHOWN)

All car door chain will be replaced



LIGHT CURTAINS

1 Set provided for each car door entrance.



CAR DOOR OPEN FINAL LIMIT

1 encoder required for each car door



4 required for each car door



CAR DOOR CONTACT

1 required for each car door



CAR DOOR LOCK

1 required for each car door



1 Retiring cam provided. Mounted to the car door rail, used for unlocking the landing door interlock.



SAFETY OPERATION LABELS

Provided for each car door, available in English, French, Spanish, German and Mandarin.

